
# TACKLING DEPRIVATION IN ENNISKILLEN ACTION PLAN

## April 2022 to March 2023



#### DOCUMENT CONTROL – REVSIONS JANURARY 2022 – JANURARY 2023

Revision	Date	Section	Reason for Update
<b>No</b>	27/01/2020	All	"How we are delivering" added to each Action Point
2	26/02/2020	All	Traffic Light System introduced to the Action Points and Actions Sought
3	06/03/2020	Social Renewal - Health	Actions Sought under ACTION 4 amended
4	11/03/2020		Actions Sought under ACTION 2 amended
5	11/03/2020	Social Renewal - Education	
6			Actions Sought under ACTION 8 amended
0	20/07/2020	All	"How we are delivering" amended to reflect delivery during Covid-19
7	10/00/2020	Dhusiaal Dan swal	pandemic
-		Physical Renewal	New Action Sought added to ACTION 14
8	21/10/2020	Social Renewal - Health	ACTION 4 & 5 Evidence based indicators updated
9	21/10/2020	Social Renewal-Education	ACTION 8 Evidence based indicators updated
10	21/10/2020	Community Renewal	ACTION 15 Evidence based indicators updated
11	23/10/2020	Economic Renewal	ACTION 2 Evidence based indicators updated
12	30/11/2020	Social Renewal – Health	New Action Sought added to ACTION 6
13	30/11/2020	Physical Renewal	New Action Sought added to ACTION 14
14	30/11/2020	Social Renewal – Health	ACTION 6 – Actions Sought 2 & 4 combined
15	30/11/2020	Social Renewal - Education	New Action Sought added to ACTION 10
16	01/04/2021	Community Renewal	New Action Sought added to ACTION 17
16	20/04/2121	Economic Renewal	ACTION 1 Evidence based indicators updated
17	04/06/2021	Social Renewal – Health	ACTION 6 Evidence based indicators updated
18	04/06/2021	Social Renewal – Health	ACTION 5 Evidence based indicators updated
19	04/06/2021	Social Renewal - Education	ACTION 8 Evidence based indicators updated
20	04/06/2021	Economic Renewal	ACTION 2 Evidence based indicators updated
21	04/06/2021	Economic Renewal	ACTION 3 Evidence based indicators updated
22	04/06/2021	Social Renewal - Education	ACTION 10 Evidence based indicators updated
23	04/06/2021	Community Renewal	ACTION 17 Evidence based indicators updated

#### Tackling Deprivation in Enniskillen

Tackling Deprivation in Enniskillen Action Plan was developed through a process instigated by the Department for Communities (formally known as the Department of Social Development) in August 2014. The aim of the planning process was to develop an Action Plan with a primary economic development and regeneration focus for areas of deprivation in Enniskillen. The Action Plan is reviewed on an ongoing basis but is formally reviewed by the NR Partnership annually. It delivers for the present, looks forward to the future and reflects ongoing work within the Neighbourhood Renewal Area of Enniskillen

The Action Plan was developed by the Enniskillen Neighbourhood Renewal Partnership which was established as a vehicle for local planning and delivery and includes: political representatives, statutory agencies, community/voluntary sector and the private sector. Member Organisations include Fermanagh & Omagh District Council, Department for Communities, Department for Infrastructure, Policing and Community Safety Partnership, Northern Ireland Housing Executive, Police Service of Northern Ireland, Supporting Communities, Action for Children, Western Health and Social Care Trust, Education Authority (West Region) Youth Service and South West College.

Regardless of where a deprived area is located it will inherently have similar problems. For example, higher than average rates of unemployment, physical and mental ill health, lower levels of educational attainment, higher rates of crime and problems with quality and maintenance of the environment.

The main goal of the Action Plan is to help map the means as to how the Partnership intend to close the gap between the quality of life for people in the most deprived neighbourhoods and the quality of life for the rest of society by ensuring the following:

- 1. People living in the most deprived neighbourhoods have access to the best possible services and to the opportunities which make for a better quality of life and prospects for themselves and their families.
- 2. Improve the environment and image of our most deprived neighbourhoods so that they become attractive places to live, work and invest in.

This Action Plan also seeks to address the four strategic objectives:-

- 1. **Community Renewal**: "To develop confident communities who are able and committed to improving the quality of life in their area".
- 2. **Social Renewal** "To improve social conditions for the people who live in the most deprived neighbourhoods, through better co-ordinated public services and the creation of safer environments"
- 3. Economic Renewal 'To develop economic activity in the most deprived neighbourhoods and connect them to the wider urban economy'
- 4. Physical Renewal: "To help creative attractive, safe, sustainable environments in the most deprived neighbourhoods"

The Enniskillen Neighbourhood Renewal Partnership undertook a review of the Action Plan in November 2017 to seek to improve the social, economic and environmental conditions of their area by:

- Identifying evidence based needs;
- Detailing and prioritising the needs of the area that are to be met;
- Detailing and prioritising the activities to meet that need; and
- Advising the needs of the area that are to be met.

### **CONTENTS**

<u>Description</u>	<u>page number</u>
Strategic Objective: Economic Renewal	pg. 6
Strategic Objective: Social Renewal – Health	pg. 14
Strategic Objective: Social Renewal – Education	pg. 25
Strategic Objective: Physical Renewal	pg. 36
Strategic Objective: Community Renewal	pg. 46
Glossary	pg. 53

Aim: To develop economic activity in the most deprived neighbourhoods and connect them to the wider urban economy.

Outcome: Our economy is thriving	, expanding and outward looking.

Identify priority need													
(incl.evidence-based indicators)		Gap table											
	Baseline Latest Year								Gap	Positive or			
		Year	Enniskillen NRA	Non-NRA	Baseline GAP[1]	Year	Enniskillen NRA	Non-NRA	Current Gap [1]	variance	Negative change		
	Economic Renewal (% of eligible population)				or a [1]				oup [1]				
	Job Seekers Allowance	2003	7.5	2.5	-5	2017	4.9	2.1	-2.8	2.2	+		
	Income Support	2004	15.6	6.4	-9.2	2017	4.4	2.3	-2.1	7.1	1		
	Incapacity Benefit	2005	6.8	5.7	-1.1	2014	0.5	0.3	-0.2	0.9	+		
	Employment Support Allowance	2011	3.1	1.9	-1.2	2017	17.1	9	-8.1	-6.9			
	Disability Living Allowance	2003	12.4	7.3	-5.1	2017	15.3	9.8	-5.5	-0.4			
	State Pension Credit	2005	57.8	33.8	-24	2017	43.2	22.3	-20.9	3.1	1		
	Social Renewal												
	Education (%)												
	Maths Percentage achieving Key Stage 1 Level 2	2005/06	87.2	96.1	-8.9	2011/12	no school	95.8	na	na	na		
	English Percentage achieving Key Stage 1 Level 2	2005/06	93.6	95.3	-1.7	2011/12	no school	94.8	na	na	na		
	Maths Percentage achieving Key Stage 2 Level 4	2004/05	72.1		-9.8	2012/13		80.7	-22.8	-13	+		
	English Percentage achieving Key Stage 2 Level 4	2004/05	69.8	79.7	-9.9	2012/13			-10.9	-1	+		
	Percentage achieving 5+ GCSE A* - C	2004/05	34.8	66.9	-32.1	2016/17	75.9	85.5	-9.6	22.5	<b>†</b>		
	Percentage achieving 5+ GCSE A* - C inc English and Maths	2007/08	37.5		-23.1	2016/17	58.6	72.7	-14.1	9	<b>†</b>		
	School leavers with no GCSEs	2004/05	6.5	3.7	-2.8	2011/12	4.8	1.4	-3.4	-0.6	+		

Action/s Sought	% of the population who are economically inactive J       % of the population who are skilled to Level 1 and above J         J       J         Source: Labour Force Survey PC Indicator       Source: Department for the Economy PC Indicator         Fermanagh and Omagh Community Plan 2030         1. To adopt a local level approach, with one to one support for residents available.         2. To link communities with existing and new providers, through the publication of the Economic matrix, to promote better access for residents to advice, support and relevant provision/programmes in their local areas to ensure successful signposting.							
	3. To support development of affordable/available childcare within the area							
	4. Liaise with local Jobs and Benefits, large industries and organisations to support the identification of predicted needs.							
Links	Neighbourhood Renewal Measurement of Outcomes Report 2018, Enniskillen Community Plan 'Fermanagh and Omagh 2030' Fermanagh and Omagh Corporate Plan Update 2020-24 Fermanagh and Omagh Economic Development Plan 2016-2019. Lifetime Opportunities, Governments Anti-poverty and Social Inclusion Strategy for N. Ireland. HM Treasury-Rebalancing the N. Ireland Economy, 2011							
Resource Implications								
Timescale	April 2020 – March 2023							

Lead Responsibility	DfE, FEC, Enterprise NI, FRCI, SWC						
Supporting Responsibility	fC, local community organisations, Invest NI						
How Progress will be monitored, by whom and when	Bi-monthly sub-committee meetings.						
Milestones	Bi-monthly reports to Partnership Board meetings.						
How we are delivering	Delivery through a range of education / training / employability programmes at South West College including:						
	<ul> <li>Going Places – 16-70 years old, living in the NRA, and not in education, training or employment. A year long programme to improve employability by providing participants with the opportunity to gain their driving test and a range of accredited qualifications (level 2 up to degree), as well as practical work experience through a Four Week Placement.</li> <li>Youth Scape – A 6 month long fun, educational programme for young people aged 14-24 who are not currently in education, training or employment. OCN Level 1 qualifications in Personal Development, Good Relations and Citizenship, and life skills like budgeting and money management, healthy eating and tools for mental good health and resilience. Participants move on to employment. Support with childcare and travel costs, plus an £8 per day incentive based on attendance</li> <li>SUSE+ - 16-65 years old, level 1 qualifications, personal / self-development and life skills, support into employment. 1:1 mentoring and job preparation support, Specialist Accredited Training Qualifications</li> <li>Kilmacorimck Little Foxes Playgroup has space for 24 children, providing affordable childcare for NR residents in the Devenish ward, West End and Enniskillen Town Centre</li> <li>Careers Service information communicated to all Members and information in community centres</li> </ul>						
ACTION 2	To identify, promote and link local residents to available lifelong learning opportunities, (includes						

### 2 To identify, promote and link local residents to available lifelong learning opportunities, (includes education, training, employment and social economy).

#### Identify priority need (incl. evidence based indicators)

Gap table

(incl. evidence based		Baseline					Latest Year				Positive or		
ndicators)		Year	Enniskillen	Non-NRA	Baseline	Year	Enniskillen	Non-NRA	Current	Gap variance	Negative		
		Tear	NRA	NOTENTA	GAP[1]	Tear	NRA		Gap [1]	vanance	change		
	Economic Renewal (% of eligible population)	2002	7.5			2017	10	2.4	2.0				
	Job Seekers Allowance	2003	7.5	2.5	-5	2017	4.9		-2.8	2.2	<b>*</b>		
	Income Support	2004	15.6	6.4		2017	4.4		-2.1		<b>•</b>		
	Incapacity Benefit	2005	6.8 3.1	5.7 1.9		2014 2017		0.3	-0.2 -8.1	0.9 -6.9			
	Employment Support Allowance Disability Living Allowance	2011 2003	12.4	7.3		2017		0.0	-6.1	-0.9			
	State Pension Credit	2003	57.8	33.8		2017		22.3	-20.9		• •		
	 Social Renewal												
	Education (%)												
	Maths Percentage achieving Key Stage 1 Level 2	2005/06	87.2	96.1	-8.9	2011/12	no school	95.8		na	na		
	English Percentage achieving Key Stage 1 Level 2	2005/00	93.6	95.3		2011/12		94.8	110	na	na		
	Maths Percentage achieving Key Stage 2 Level 2	2003/00	72.1	81.9		2011/12		80.7	-22.8		-		
	English Percentage achieving Key Stage 2 Level 4	2004/03	69.8	79.7		2012/13		79.3	-22.8	-13			
	Percentage achieving 5+ GCSE A* - C	2004/05	34.8	66.9					-10.9	22.5	•		
	Percentage achieving 5+ GCSE A* - C inc English and Maths	2007/08	37.5	60.6					-14.1				
	School leavers with no GCSEs	2007/08	6.5	3.7		2010/17			-3.4				
	<ul> <li>Over the last 15 years, economic average.</li> <li>The NI economic inactivity rate average rate (20.9%) • the h</li> <li>In December 2020 -February for 1 year or more (long-term)</li> </ul>	ite for th ighest c / 2021, 1	ose ag f the t he per	ged 16 welve rcenta	6-64 w UK re	as 28 gions	.3%. T	ħis wa	as: • hi	ighert	han the		
	<ul> <li>In 2018, it was estimated that Omagh Local Government I and 27.0% were economical (Details provided by ASPIRE</li> </ul>	it 73.0% District w ly inacti	of tho ere eo	se ag conorr	nically	active	e (eithe	er emp	loyed	orune			
tion/s Sought	1. Promote programmes tailore and needing reskilled.	d to the	e need	s of tl	hose	comin	g out	of lon	g tern	n emp	loymen		
	<ol> <li>Support and promote, where possible, one to one mentoring in an effort to remove barriers for those wishing to avail of lifelong learning opportunities.</li> </ol>												

	<ol> <li>Promote social entrepreneurship support including mentoring and good governance to residents and organisations in the Enniskillen deprivation area.</li> <li>Promote business start up and essible segments in the NRAs.</li> </ol>
Links	<ul> <li>4. Promote business start-up and social economy in the NRAs.</li> <li>Neighbourhood Renewal Measurement of Outcomes Report 2018, Enniskillen Community Plan 'Fermanagh and Omagh 2030' Fermanagh and Omagh Corporate Plan Update 2017-19 Fermanagh and Omagh Economic Development Plan 2016-2019.</li> <li>Lifetime Opportunities, Governments Anti-poverty and Social Inclusion Strategy for N. Ireland.</li> <li>HM Treasury-Rebalancing the N. Ireland Economy, 2011</li> </ul>
Resource Implications	To be determined
Timescale	April 2020 – March 2023
Lead Responsibility	DfE-mandatory and voluntary courses, FRCI, Women's Aid,
Supporting Responsibility	DFC, SWC
How Progress will be monitored, by whom and when	Bi monthly sub committee
Milestones	Bi monthly reports to Partnership Board.
How we are delivering	<ul> <li>Going Places – 16-70 years old, living in the NRA, and not in education, training or employment. A year long programme to improve employability by providing participants with the opportunity to gain their driving test and a range of accredited qualifications (level 2 up to degree), as well as practical work experience through a Four Week Placement.</li> <li>Fermanagh Omagh District Council support business through a range of programmes and mentorships, including: Go For It, Kick Start, Advancing Business Growth Service, Tender for Success, Digital Support programme, First Stop Shop, Social Economy Programme and the Tourism Excellence Programme Other training providers including ASPIRE, SUSE+, Youthscape</li> </ul>

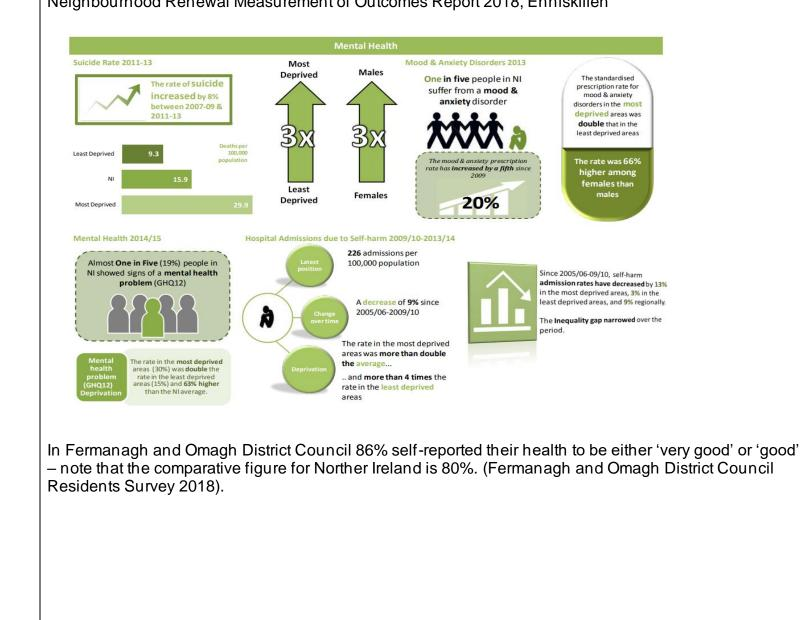
ACTION 3	To secure the support of the private sector in partnership with Community and Voluntary sector aimed at sustainable regeneration.							
Identify priority need (incl.evidence based indicators)	At March 2016, the number of businesses registered for VAT and/or PAYE in Fermanagh and Omagh Local Government District was 7,690. Of these 7,620 were classified as small, 60 as medium and 5 as large. Small business: less than 50 employees Medium business: 50-249 employees Large business: 250+ employees Fermanagh and Omagh Community Plan 2030							
Action/s Sought	<ol> <li>Build relationships between the community/voluntary sector and the business sector by linking with Enniskillen Business Partnership, Business in the Community and the proposed Enniskillen BID Partnership (working title).</li> <li>Continue communication link between community/voluntary with business to communicate opportunities such as recruitments/placements.</li> <li>Break down stigmas associated with the employment of those with a disability or mental illness through better communication opportunities and awareness.</li> </ol>							
Links	Neighbourhood Renewal Measurement of Outcomes Report 2018, Enniskillen Community Plan 'Fermanagh and Omagh 2030' Fermanagh and Omagh Corporate Plan Update 2017-19 Fermanagh and Omagh Economic Development Plan 2016-2019. A Survey of N Ireland's Third Sector and its potential to become more enterprise driven - DETI/DFC May 2013. Social Enterprise NI. The Fermanagh Trust 'Social Enterprises, their Contribution and County Fermanagh'  http://www.fermanaghtrust.org/images/custom/uploads/127/files/Social_Enterprises_report.pdf Fermanagh Omagh Enterprise Month – <a href="https://www.fermanagh.com/services/business-services/enterprise-week-2020/">https://www.fermanagh.com/services/business-services/enterprise-week-2020/</a>							
Resource Implications								
Timescale	April 2020 – March 2023							

Lead Responsibility	FEC, FODC, DFE and The Fermanagh Trust						
How Progress will be monitored, by whom and when	Bi monthly sub-committee meetings						
Milestones	Bi monthly reports to Partnership Board.						
How we are delivering:	<ul> <li>Business Support available from Fermanagh and Omagh District Council online and via telephone</li> </ul>						

Aim: To enhance positive mental health and physical well-being within deprived neighbourhoods in Enniskillen.

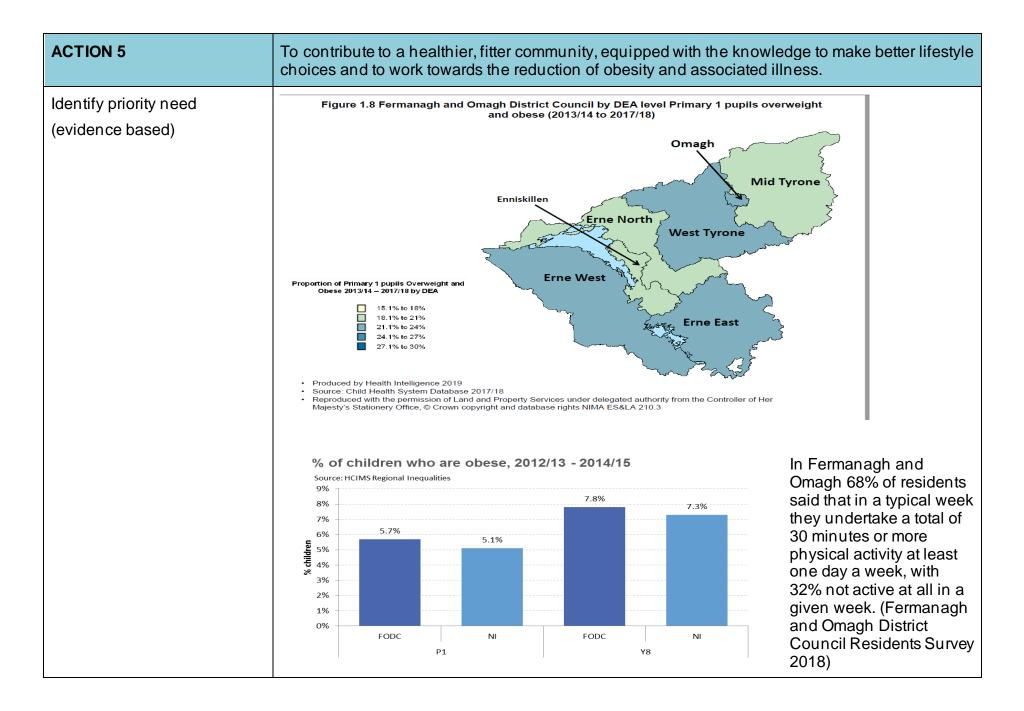
Outcome: Our communities are healthy and well-physically, mentally and emotionally

ACTION 4	Enhance positive mental health/well-being and to contribute to the reduction of suicide rates within Enniskillen Neighbourhood Renewal Area.												
Identify priority need (incl. evidence based	Suicide and undetermined intent												
indicators)	Deaths from suicide and undetermined intent Enniskillen NRA Non Neighbourhood Renewal Area Fermanagh & Omagh LGD	2005-2009 6.7 1.6	2006-2010 5.4 1.7	2007-2011 4.8 1.6		2009-2013 4.3 1.7 2.0	1.7	1.6					
	(% of total deaths)	-	6.7 1.6 005-2009 2006- Enniskillen N Fermanagh &	RA	2.0 11 2008-2012	2009-2013 20 Neighbourhood		, 3.3 , 2.0 • 1.6 -2015					



	6	Num	ber of 0-18 Yes	-			
	5 4 3 2 1 0	Belfast Trust	Northern Trust				
	2012	4	2	Trust 3	5	2	
	2013	3	2	1	2	2	
	2014	3	1	2	3	2	
	2015	5	4	3	1	2	
	2016	2	3	1	3	0	
	2017	2	0	1	1	4	
	2018	3	0	2	1	4	
	register recorde primaril Trends	ed in 2012. ed is likely to y due to res 12-18/19).	It is importa be inaccura spect for the	nt to note th te, as in som wishes of th	at the coron ne cases coro ne family. (N	er's office ir oners are un orthern Irela	s in the 0-18 year old age group were ndicates that the number of suicides willing to register "death by suicide," nd Outcome Monitoring Report with
Action/s Sought	sex	kual abuse.			•••		oort for those suffering from
	2. Pro	ovision of S	tress manag	jement and	resilience to	ols to all NI	R residents.
	2 6.	nnort activi	tios to addre		olation inclu	iding oppor	tunities to volunteer.
	5. Su	pportactivi	ues to audre	ss social is		iding oppor	
	4. Su	pport the co	ommunities	to respond	to poor men	tal health is	sues in their areas.
				=	-		
	de	mand for he		llbeing serv	-		ns that address the increasing anagh and Omagh Community
Links			newal Measung 2026: Del			port 2018, Er	nniskillen

Resource Implications	Making Life Better 2013-2023, The Children and Young People's Strategy 2017-2021, Community Plan 'Fermanagh and Omagh 2030' Protect Life 2: a draft strategy for suicide prevention in the north of Ireland Mental Health Promotion Strategy Suicide Prevention Strategy Hidden Harm Strategy Sexual Health Promotion Strategy Physical Health Promotion Strategy Building the Way Forward in Primary Care' DHSSPS A Healthier Future : A twenty year vision for health and wellbeing in Northern Ireland (2005-2025) Domestic and Sexual Violence Strategy Budget for Aisling Centre Budget for Nexus DPF budget for stress management/complementary therapies DPF budget for activities that reduce social isolation/promote resilience			
Timescale	West End Communities Centre budget for activities that reduce social isolation     April 2020– March 2023			
Lead Responsibility	WHSCT			
Supporting Responsibility	DPF, Solace, Aisling Centre, Nexus, Women's Aid			
How Progress will be monitored, by whom and when	Health subcommittee, WHSCT, DFC reporting quarterly.			
Milestones	Bi monthly reporting to Partnership Board			
How we are delivering:	<ul> <li>Support and services communicated to all Members via email and telephone</li> <li>Volunteering opportunities where residents can volunteer from home communicated to all Members via email</li> <li>Community centres open since the Summer, delivering a range of activities for all ages.</li> </ul>			



	P1 Children in NI who are Overweight or Obese
	18%         16%         14%         6%         6%         6%         6%         6%         6%         0%         2012/13       2013/14       2014/15       2015/16       2016/17       2017/18       2018/19         © Overweight       16.51%       16.52%       15.71%       16.09%       15.59%       15.48%       16.29%         © Obese       5.24%       5.23%       5.50%       5.81%       5.49%       5.06%       5.53%
	In NI at March 2019 16.29% of P1 children were overweight – this is a slight increase from March 2018. In NI 5.53% of P1 children were obese, the highest rate since 2015/16. (Northern Ireland Outcome Monitoring Report with Trends 12-16/17).
	The number of residents suffering from hypertension and/or obesity (per 1,000 patients) u t t t t t t t t t t t t t t t t t t
Action/s Sought	1. Encourage the community to engage in existing/available physical activity programmes in their areas, including the new sports hub at Holy Trinity primary school – Cornagrade site
	<ol> <li>Promoting Healthy Lifestyles through provision of education and awareness around healthy eating/exercise.</li> <li>Introduce and increase the number of echecole perticipation in The Deily Mile</li> </ol>
	3. Introduce and increase the number of schools participating in The Daily Mile
Links	Neighbourhood Renewal Measurement of Outcomes Report 2018, Enniskillen Health and Wellbeing 2026: Delivering Together

	Making Life Better 2013-2023, The Children and Young People's Strategy 2017-2021, Community Plan 'Fermanagh and Omagh 2030' DHSSPS Investing for Health DHSSPS Fit Futures DHSSPS Priorities for Action Western Trust Feeding policy for the first five years Western Trust Food and Nutrition Policy A Healthier Future (2005-2025) A Fitter Future for All – Northern Irelands Obesity Prevention Strategic Framework 2011-2021			
Resource Implications	<ul> <li>DPF budget for healthy eating awareness.</li> <li>WHSCT's Nutrition team's training.</li> <li>WHSCT's support of the Health Champions.</li> </ul>			
Timescale	April 2020 – March 2023			
Lead Responsibility	WHSCT,			
Supporting Responsibility	DPF, DfC,			
How Progress will be monitored, by whom and when	Bi monthly meetings of the NR health Sub-Committee,.			
Milestones	Bi monthly reports to the Partnership Board.			
How we are delivering:	<ul> <li>Activity programmes and resources communicated to all Members via email and telephone</li> <li>Community Centre delivering a wide range of exercises classes for all ages.</li> <li>Holy Trinity Sports hub has not resumed. Daily Miles back up and running since September 2021.</li> </ul>			

#### To support the reduction in the number of adults and young people drinking above the **ACTION 6** recommended number of units and experimenting with any other substance use. Identify priority need Alcohol related deaths (incl. evidence based Alcohol related de 2006-2010 2007-2011 2008-2012 2009-2013 2010-2014 005-2009 Enniskillen NRA 1.7 1.8 1.8 2.0 indicators) 1.5 1.5 1.4 Non Neighbourhood Renewal Area 1.4 1.4 Fermanagh & Omagh LGD 1. (% of total deaths) 1.7 2005-2009 2006-2010 2007-2011 2008-2012 2009-2013 2010-2014 2011-2015 Enniskillen NRA -----Non Neighbourhood Renewal Area Fermanagh & Omagh LGD Neighbourhood Renewal Measurement of Outcomes Report 2018, Enniskillen The standardised admission rates The gap in life expectancy between most and least deprived areas due to alcohol and/or drugs 201 per 100,000 people 720 2.5 0.8 per (Rates are much higher in 100,000 people the most deprived areas) Source: HCMIS Sub-Regional Inequalities Source: HCMIS Sub-Regional Inequalities PfG Indicator ✓ Fermanagh Omagh Community Plan 2030 In 2016/2017, according to Northern Ireland Substance Misuse Database (SMD), of those clients receiving help for problem alcohol use, over two thirds were male and 44% of clients reported daily alcohol consumption. In 2013/14, of those adults surveyed in the Northern Ireland Health Survey, 16% of those living in Northern Ireland drink above the recommended sensible drinking guideline. A comparative figure for LGD is not available (NINIS area profile report 29 November 2017)

Action/s Sought	1. Increase awareness of the impact and harm associated with substance misuse.
	2. Supporting opportunities and promote access to service providers responding to substance related harm and the reduction of life expectancy due to smoking
	3. Support and promote opportunities for early intervention in families
Links	Neighbourhood Renewal Measurement of Outcomes Report 2018, Enniskillen Statistics from the Northern Ireland Substance Misuse Database Health and Wellbeing 2026: Delivering Together Making Life Better 2013-2023, The Children and Young People's Strategy 2017-2021, Community Plan 'Fermanagh and Omagh 2030' The New Strategic Direction for Alcohol & Drugs – Phase 2
Resource Implications	<ul> <li>Drink Wise, Age Well</li> <li>DICE Programme</li> <li>Budget for Solace floating support</li> <li>Budget for Solace Hidden harm worker</li> <li>DPF education and awareness raising</li> <li>Budget for Nexus</li> </ul>
Timescale	April 2020– March 2023
Lead Responsibility	WHSCT
Supporting Responsibility	DFC, DPF, Community Organisations, Solace, Start 360, New Horizons, FIND, DAISY, ASCERT
How Progress will be monitored, by whom and when	NR Health Subcommittee bi monthly meetings.
Milestones	Bi monthly reports to Partnership Board
How we are delivering:	<ul> <li>Information and resources communicated to all Members via email and telephone.</li> <li>NRC attends Drug and Alcohol Seminar</li> <li>ASCERT and SOLACE services have moved to an online delivery model</li> </ul>

AIM: To support these areas advance education attainments through education and training support mechanisms that will reduce the impact of under achievement in these communities.

Outcome: All of our communities will have the best start in life with lifelong opportunities to fulfil their potential

Identify priority need	5 GCSEs including English and Maths										
(incl. evidence based indicators)	Achieved at least 5 GCSEs grades A*- C (incl Eng & Maths)		2008/09	2009/10	2010/11	2011/12	2012/13	2013/14	2014/15	2015/16	2016/17
,	Enniskillen NRA Non Neighbourhood Renewal Area Fermanagh & Omagh LGD	37.5 60.6	51.9 62.4	31 62.8	40.9 63.6	52.4 65.6	40.7 65.9 70.8	38.5 67.1 69.3	75.9 69.4 69.6	73.7 71.2 71.4	58.6 72.7 71.4
			60.6 37.5 2007/08 200 Enniskil	llen NRA			2013/14 2014. eighbourhood I		016/17		

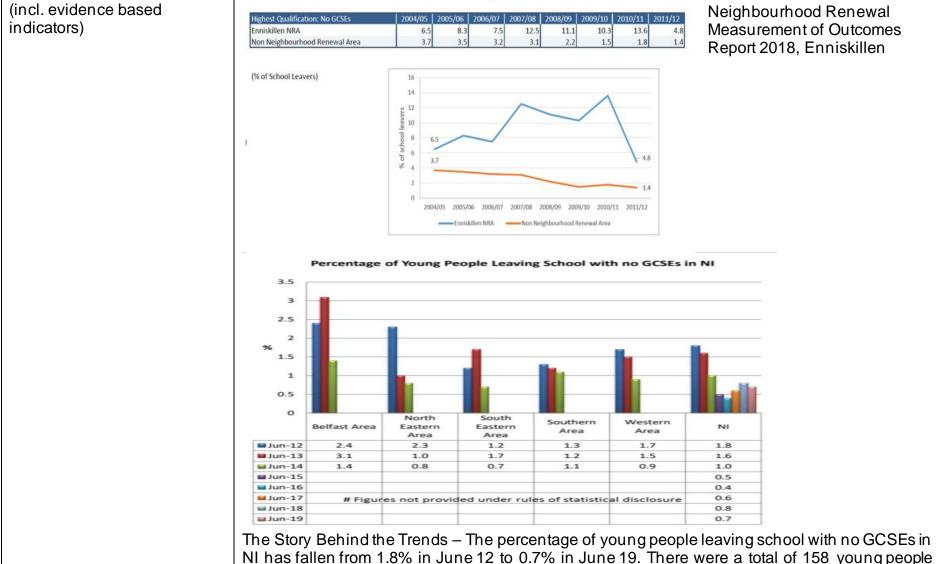
Action/s Sought	<ol> <li>Promote collaborative working across all existing services (community, voluntary and statutory) to ensure every opportunity for lifelong learning is secured through increased partnership networking and communication opportunities.</li> <li>Continue to support the creation of opportunities for community engagement on education needs provision in the Enniskillen area.</li> </ol>			
	3. Seek to secure all available funding opportunities to enable development of proposals to address gap identified need			
Links	Neighbourhood Renewal Measurement of Outcomes Report 2018, Enniskillen Children and Young People's Strategy 2017 – 2027 Teaching Professional Learning Strategy 2016 Every School A good School, A policy for school improvement, April 2009, Dept. of Education NI. Count, Read, Succeed-A Strategy to improve outcomes in literacy and numeracy, Dept. of Education, March 2011. 0-6 Strategy, Dept. of Education NI.			
Resource Implications	To be determined			
Timescale	April 2020 – March 2023			
Lead Responsibility	EA, DE			
Supporting Responsibility	DFC, local schools, local community associations, FODC			
How Progress will be monitored, by whom and when	NR Education Sub Committee at bi monthly meetings.			
Milestones	Bi monthly reports to Partnership Board.			
How we are delivering:	<ul> <li>Bi Monthly meetings of Education and Economic sub group ensure collaborative working with the voluntary / community sector and statutory bodies.</li> <li>Information and resources communicated to all Members via email and telephone</li> </ul>			

#### **ACTION 8**

Identify priority need

Support programmes which aim to improve educational attainment in the NRA to reduce the number of young people leaving school without qualifications.

No GCSEs



	<ul> <li>leaving school with no GCSEs in 2018/19 – 96 boys and 62 girls. (Northern Ireland Outcome Monitoring Report with Trends 12-16/17).</li> <li>The statistics below highlight that the population from areas of deprivation in Enniskillen are less likely to have the same level of educational attainment than other areas.</li> <li><u>Fermanagh and Omagh/Comparison with Northern Ireland</u> In 2015/16 Academic Year, 69.6% of school leavers in Fermanagh and Omagh LGD achieved at least 5 GCSEs at A*-C or equivalent, including GCSE English and Maths. This compared with 67.7% overall in Northern Ireland.</li> </ul>				
	% of school leavers achieving 5 GCSEs A*-C (inc English and Maths) 69.3% Source: School Leavers Survey PfG Indicator ✓ Fermanagh and Omagh Community Plan 2030				
Action/s Sought	<ol> <li>To continue to inform and support parents of the opportunities for children aged 0-5 and their families.</li> <li>To provide homework clubs for primary and secondary aged children to increase support outside of formal education.</li> <li>To provide additional support through one to one mentoring for children aged 11-18 years</li> <li>To continue to support services to learning for young underachievers by providing access support to mentor, counselling and support at pre, primary and post primary level.</li> <li>To provide accredited training to young people.</li> </ol>				

	<ol> <li>6. To ensure those with disabilities and from BME backgrounds have access to early intervention service.</li> <li>7. Support continued provision to families and children throughout all stages of transition.</li> <li>8. Provide dedicated support to those with learning difficulties especially those with ADHD and ASD.</li> <li>9. Create links with careers guidance to support future plans</li> </ol>
Links	Neighbourhood Renewal Measurement of Outcomes Report 2018, Enniskillen Children and Young People's Strategy 2017 – 2027 Teaching Professional Learning Strategy 2016 Every School A good School, A policy for school improvement, April 2009, Dept. of Education NI. Count, Read, Succeed-A Strategy to improve outcomes in literacy and numeracy, Dept. of Education, March 2011. Learning to Learn Strategy, Dept. of Education NI. Extended Schools/CEIP
Resource Implications	To be determined
Timescale	April 2020 – March 2023
Lead Responsibility	DE. EA
Supporting Responsibility	DFC, DPF, Holy Trinity, Community Organisations,
How Progress will be monitored, by whom and when	Education Sub Group bi monthly meetings.
Milestones	Bi- monthly reports to Partnership Board.

How we are delivering:	<ul> <li>Little Foxes Playgroup in Kilmacormick provide places for 24 children aged 2years 10 months – 4years</li> <li>Homework support available for children aged 4-16 within Devenish Partnership Forum</li> <li>Learning mentor providing one to one support for children aged 11-18</li> <li>Bridging the gap programme in Holy Trinity Primary School –</li> <li>FODC Good relations programme</li> <li>FODC support for Syrian community through online ESOL classes and online issues clinic</li> <li>Accredited training available to all NR residents through several programmes, including: Going Places, Youth Scape, SUSE+ and College Connect</li> <li>Training and employability programmes detailed on Matrix – updated and emailed to all NR residents twice a year</li> <li>Careers Service information and resources communicated to all Members via email and telephone</li> </ul>

#### **ACTION 9**

Identify priority need (incl.evidence ba

To enhance Youth Services for young people including under achievers and disengaged through a wide range of approaches.

ldentify priority need (incl.evidence based	Demography NRA Population change 2001 - 2016								
indicators)	Intervipulation change 2001-2010         Male         Female         Total         Total								
	Population comparison with non NRAs and LGD, 2016           Total           O1:5         Female           2016         O-1:5         Total         O-1:5 years         10:40           Insiskillen NRA         318         5513         2010         Total         O-1:5 years         Years         Total         O-1:5 years         Years         Total         Population           Enniskillen NRA         318         554         513         210         1,555         285         495         486         276         1,542         3,137           Non Neighbourhood Renewal Area         164.837         239,729         250,655         116,710         771,952         156,625         238,148         258,122         142,870         795,755         1,567,717           Fermanagh & Omagh LGD         12,845         17,571         18,859         8,703         57,978         12,147         16,944         18,810         9,920         57,821         115,799								
	Neighbourhood Renewal Measurement of Outcomes Report 2018, Enniskillen In the Enniskillen NRA 18% of the population are aged 15 and under compared to 17% in Non NRAs and 22% in the Fermanagh LGD.								
	<ul> <li>Population estimates 2010, for male aged 0-15 was 279 and aged 16-39 was 473 and female aged 0-15 was 221 aged 16-39 was 466 within the NRA.</li> </ul>								
	<ul> <li>Child benefit claimants in Enniskillen NRA 383 (13% of total population)-2012 figure</li> <li>Lone parent households with dependent children (10%) -2011 figure</li> </ul>								
	<ul> <li>Recorded crime in 2012 was 646, according to NRA Outcomes review 2013 Enniskillen NRA had a negative gap variance in violent crime, domestic abuse, drug offences and thefts- indicating the NRA was in as less desirable position than non NRA's.</li> </ul>								
	<ul> <li>School Leavers in 2012/13 leaving school without qualifications in Enniskillen – 4.8%.</li> <li>0.5.% of ach act leavers 2011/12 from the Enniskillen NDA did not enter training.</li> </ul>								
	<ul> <li>9.5 % of school leavers 2011/12 from the Enniskillen NRA did not enter training, employment or further education. This is almost 2 times higher than the overall Fermanagh area.</li> </ul>								
Action/s Sought	1. Delivery of educational youth programme/youth club at post primary level.								

	2. To promote active citizenship, increase self-confidence and self-esteem through the establishment of a Youth Forum and delivery of a leadership programme to support a lasting legacy.				
	3. To support opportunities for Intergenerational links.				
	4. Increasing education and awareness through different activities such as provision of accredited/non accredited training and services for young people.				
	5. Continue to build links with those who are most disengaged and those that can support them				
	6. To continue to progress a more holistic approach with Youth Service providers to ensure all areas of need identified can be addressed in this area.				
Links	Neighbourhood Renewal Measurement of Outcomes Report 2018, Enniskillen				
	Department of Education-Priorities for Youth-Improving young People's Lives Through Youth Work, October 2013.				
	WELB-Youth Service-South West Division Area Plan 2012.				
Resource Implications	To be determined				
Timescale	April 2020 – March 2023				
Lead Responsibility	EA – Youth Service				
Supporting Responsibility	DfC, DfE, DOJ, community organisations, local schools, Devenish Partnership Forum, Women's Aid				
How Progress will be monitored, by whom and when	Progress determined by the Enniskillen NR Economic sub group				
Milestones	Bi monthly reports to Partnership Board				
How we are delivering:	<ul> <li>DPF and WECC have a programme of events to promote intergenerational links</li> <li>Devenish Partnership Forum continue to provide post primary youth club</li> </ul>				

•	Accredited and non-accredited training courses offered through FODC and supporting communities – these opportunities are communicated to community groups and representatives as and when required NR newsletter detailing support and services available delivered to all NR residents twice a year – Autumn/ Winter 2021 newsletter delivered online due to Covid-19 pandemic Education Authority Youth Service to provide activities / events to residents in West End and Enniskillen Town Centre (in the Lakeland Youth Centre and the West End Community Centre)
---	---

To increase opportunities for Family and Community Support in the NRA area.

Identify priority need	Young people from the Enniskillen deprivation area are more likely to leave school without	
(incl. evidence based indicators)	qualifications or perform less well at GCSE level than other areas	
	Statistics for Enniskillen NRA In 2018 / 19, the proportion of school leavers who did not enter employment, education or training was unknown in the Enniskillen NRA, Non NRAs 3.4% and Fermanagh Omagh LGD 1.4%. In 2016/17, 69% of school leavers in the Enniskillen NRA entered further or higher education, compared to 79.8% in Non NRA, and 83.4% in the Fermanagh and Omagh LDG.	
	School Leavers in 2011/12 leaving school With No GCSE's in Enniskillen NRA– 4.8%, compared to 1.4 in Non NRA School Leavers in 2016/17who gained 5 or more GCSEs at Grade C and above in Enniskillen NRA – 58.6%, compared to 72.7% in Non NRA, and 71.4 in Fermanagh Omagh LGD Neighbourhood Renewal Measurement of Outcomes Report 2018	
	School Leavers in 2018/19 leaving school with at least 5 GCSE's – 66.7% in Enniskillen NRA, compared with 86.4% in Northern Ireland	
	School leavers in 2018/19 entering higher or further education – 66.6% in Enniskillen NRA, compared to 74.9% in Northern Ireland NISRA NINIS area profile report	
	UPDATE – Fermanagh and Omagh/Comparison with Northern Ireland In 2012/13 Academic Year, <b>79.1%</b> of primary pupils in Fermanagh And Omagh LGD achieved level 4 or above in Communication in English, while <b>81.1%</b> achieved level 4 or above in Mathematics. The comparative figures for Northern Ireland are <b>77.1%</b> achieved level 4 or above in Communication in English and <b>78.5%</b> achieving level 4 or above in Mathematics.	
	In 2015/16 Academic Year, <b>69.6%</b> of school leavers in <b>Fermanagh And Omagh</b> LGD achieved at least 5 GCSEs at A*-C or equivalent, including GCSE English and Maths. This compared with <b>67.7%</b> overall in Northern Ireland.	
Action/s Sought	1. To research, encourage, inform and support parents/grandparents/guardians in taking an active role in their children's home learning and development through continuing to communicate what is available and building relationships with local schools.	

	2. To support the provision of a parental support worker, to link schools with community groups and to build relationships between schools and disengaged parents	
Links	Neighbourhood Renewal Measurement of Outcomes Report 2018, Enniskillen Children and Young People's Strategy 2017 – 2027 Every School A good School, A policy for school improvement, April 2009, Dept. of Education NI. Count, Read, Succeed-A Strategy to improve outcomes in literacy and numeracy, Dept. of Education, March 2011. Learning to Learn Strategy, Dept. of Education NI. Department of Education-Priorities for Youth-Improving Young People's Lives Through Youth Work, October 2013. WELB-Youth Service-South West Division Area Plan 2012. CEIP Extended Schools	
Resource Implications		
Timescale	April 2020– March 2023	
Lead Responsibility	DE, local schools, Youth Service, NR Project partners	
Supporting Responsibility	DFC, Community Groups, EA, Devenish Partnership Forum	
How Progress will be monitored, by whom and when	NR Education Sub Group at bi-monthly meetings.	
Milestones	Bi monthly reports to Partnership Board	
How we are Delivering:	<ul> <li>Matrix with details of support services delivered to all NR residents twice a year</li> <li>DPF has developed and maintained strong links with local schools</li> <li>Support and resources communicated to all Members via email and telephone</li> </ul>	

ACTION 11	To increase opportunities for support at all stages of transition.
-----------	--

Identify priority need	Key Stage 1 English		
(incl. evidence based indicators)	Achieving KS1 level 2 or above English       2005/06       2006/07       2007/08       2008/09       2009/10       2010/11       2011/12         Enniskillen NRA       93.6       94.7       98.8       96.4       95.4       92.5       no school         Non Neighbourhood Renewal Area       95.3       95.1       94.6       95.0       95.0       94.7       94.8         (% of pupils assessed)       95.1       95.		
	Key Stage 2 Maths		
	Achieving KS2 level 4 or above Maths2004/052005/062006/072007/082008/092009/102010/112011/122012/13Enniskillen NRA72.172.256.647.961.274.176.80.057.9Non Neighbourhood Renewal Area81.982.382.182.983.784.484.785.480.7Fermanagh & Omagh LGD81.1		
	(% of pupils assessed)		
	Key Stage 2 English		
	Achieving KS2 level 4 or above English         2004/05         2005/06         2006/07         2007/08         2008/09         2009/10         2011/12         2012/13           Enniskillen NRA         69.8         63.3         59.2         45.7         67.4         70.6         79.8         0.0         68.4           Non Neighbourhood Renewal Area         79.7         80.5         80.6         80.9         82.3         83.4         84.4         84.7         79.3           Fermanagh & Omagh LGD              79.1		
	(% of pupils assessed)		

	E COSE		
	5 GCSEs		
	Achieved at least 5 GCSEs grades A*- C (or equiv)       2004/05       2006/07       2007/08       2008/09       2009/10       2011/11       2011/12       2011/14       2014/15       2015/16       2016/17         Enniskillen NRA       34.8       52.8       50       50       70.4       51.7       59.1       66.7       51.9       69.2       86.2       78.9       75.9         Non Neighbourhood Renewal Area       66.9       67.9       68.4       70.5       73.6       75.1       76.2       79.0       80.7       82.8       83.7       85.5         Fermanagh & Omagh LGD            81.8       85.8       85.8		
	(% of School Leavers)		
Action/s Sought	<ol> <li>To promote links between all educational providers to support a smooth transition through learning process through the medium of the NR education subgroup for all children</li> <li>Identify opportunities to increase links and build relationships between community, school and families.</li> </ol>		
	3. To encourage transition services for those with disabilities and from BME backgrounds		
	4. To develop programmes or approaches to enable a Lasting Legacy		
Links	Neighbourhood Renewal Measurement of Outcomes Report 2018, Enniskillen Children and Young People's Strategy 2017 – 2027 Teaching Professional Learning Strategy 2016 Every School A good School, A policy for school improvement, April 2009, Dept. of Education NI. Count, Read, Succeed-A Strategy to improve outcomes in literacy and numeracy, Dept. of Education, March 2011. Learning to Learn Strategy, Dept. of Education NI. Extended Schools/CEIP.		
Resource Implications	To be determined		
Timescale	April 2020 – March 2023		

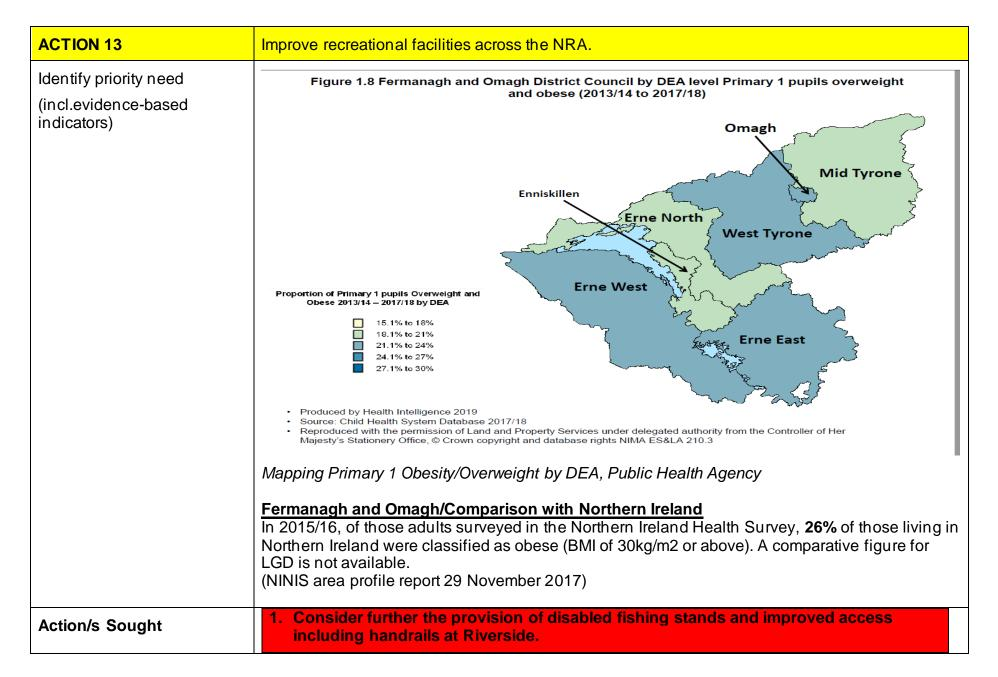
Lead Responsibility	DE	
Supporting Responsibility	DFC, DPF, Holy Trinity Primary School, community organisations, EA	
How Progress will be monitored, by whom and when	NR Education Sub Group meetings bimonthly.	
Milestones	Bi monthly reports to Partnership Board	
How we are delivering:	<ul> <li>Information and resources communicated to all Members via email and telephone</li> <li>FODC Good Relations Programme</li> <li>FODC continues to support the Syrian Community through online ESOL classes and weekly issues clinic</li> </ul>	

#### Aim: To help creative attractive, safe, sustainable environments in the most deprived neighbourhoods

Outcome: Our area is an attractive, vibrant and safe space to live.

ACTION 12	To provide opportunities for the increased use of community facilities and promote the use and development of additional facilities within deprived neighbourhoods in Enniskillen			
Identify priority need (incl.evidence based indicators)	incl.evidence based Omagh District could be further improved a place. These suggestions in control of the suggestion of			
	An Overview of all responses Outcomes identified as Key Priorities 9/10 9/1	identified Outcome 6 - Connectivity including road, broadband and mobile phones as the second priority. The third identified was Outcome 7- the Natural environment and built and cultural heritage. Table 1: below gives a broader overview of all the results for each outcome in relation to all 158 participants and 202 priorities. The dialogue accompanying some drawings has been evaluated and analysed to provide a more in depth view. Alignment to 15 actions in the Community Plan Action Plan (out of a possible 53) has been identified and this is outlined in Table 2 opposite. The actions have been ranked in order of priority.		

Action/s Sought	1. Promote the use of community facilities across the area
-	2. Enlarge and increase some of the existing Neighbourhood Renewal community facilities.
	3. Provide modular buildings alongside existing Neighbourhood Renewal centres that need further space/storage.
	4. Increase car-parking facilities at Neighbourhood Renewal community facilities.
	5. Improved lighting at Neighbourhood Renewal community facilities.
Links	Neighbourhood Renewal Measurement of Outcomes Report 2018, Enniskillen Community Plan 'Fermanagh and Omagh 2030' Fermanagh and Omagh Corporate Plan Update 2017-19 Draft Programme for Government Framework 2016-21 Inspiring Communities Shaping Our Services 2018-2023 Regional Development Strategy 2035 Delivering Social Change Framework, OFMDFM
Resource Implications	
Timescale	April 2020 – March 2023
Lead Responsibility	FODC, NIHE, Fermanagh Trust
Supporting Responsibility	Supporting Communities, DFC, Community Organisations
How Progress will be monitored, by whom and when	Report to bi-monthly Environmental Sub group meetings.
Milestones	Bi monthly reports to Partnership Board
How we are delivering	<ul> <li>WECC opened in Oct 2017, with WEP and private enterprises using the facilities</li> <li>The new building for DPF opened in Oct 2017 for the use of DPF, and the Kilmacormick Community Playgroup, as well as local residents</li> <li>Community centres opened again with covid restrictions on numbers. Activities have resumed for all ages.</li> </ul>



	<ol> <li>Engage with NIHE and FODC on the progression of proposals for a new playpark in Windmill Heights.</li> <li>Promote the use of existing provision in the area, such as Donnelly's Field, Round O, Nature Reserve.</li> <li>Engage with 11-15 year olds from the community as a consultation regarding recreational facilities.</li> <li>Improve disabled play equipment in play parks in the Neighbourhood Renewal areas.</li> </ol>	
Links	Neighbourhood Renewal Measurement of Outcomes Report 2018, Enniskillen Community Plan 'Fermanagh and Omagh 2030' Fermanagh and Omagh Corporate Plan Update 2017-19 Fermanagh and Omagh PCSP Action Plan 18/19 Draft Programme for Government Framework 2016-21 Inspiring Communities Shaping Our Services 2018-2023 Regional Development Strategy 2035	
Resource Implications		
Timescale	April 2020– March 2023	
Lead Responsibility	FODC, NIHE	
Supporting Responsibility	DFC, community organisations	
How Progress will be monitored, by whom and when	Report to bi-monthly Environmental Sub group meetings.	
Milestones	BI monthly reports to Partnership Board	
How we are delivering:	<ul> <li>FODC have appointed a new Playpark strategy Officer who will be scoring all Playparks and advising improvements in for years 22/23'.</li> <li>Promotion of Donelly's field and Round O delivered to all members</li> <li>NRC together with NRHC organised a Youth Day for the children in the West to gage interest in a Youth Club being held in West End.</li> <li>FODC have appointed a new Playpark strategy Officer who will be scoring all Playparks and advising improvements in for years 22/23'.</li> </ul>	

ACTION 14	Improve roads, pathways, parking and cycle lanes across Enniskillen deprivation area.		
Identify priority need (incl.evidence based indicators)	In Fermanagh and Omagh residents offered a range of sugge Omagh District could be further improved a place. These sug roads (27%), improving community/leisure facilities (11%), an (Fermanagh and Omagh District Council Residents Survey 2	gestions includ d better facilitie	ed: fixing potholes in
	Table 1: FO 2030 Community Plan Outcomes Ranked in order	of Priority	
	Community Plan Outcomes Listed 1-8	Number of Pupils identified as	Placed in rank order
	1.Our People are healthy and well – Physically, Mentally and Emotionally	Priority 45	1 <sup>st</sup>
	6.Our district is better connected	44	2nd
	7.Our outstanding natural environment and built and cultural heritage is sustainably managed and, where possible, enhanced	33	3 <sup>rd</sup>
	5.Our Economy is thriving, expanding and outward looking	31	4 <sup>th</sup>
	8. Our district is an attractive and accessible place	16	5 <sup>th</sup>
	4.Our people have the best start in life with lifelong opportunities to fulfil their potential	14	6 <sup>th</sup>
	3.Our communities are inclusive, safe resilient and empowered	10	7 <sup>th</sup>
	2.Older People lead more independent, engaged and socially connected lives	9	8 <sup>th</sup>

	What Matters most to You ? Primary Schools Engagement May 2019
	158 entries 83 Primary Schools were given opportunity to Participate; 10 took part 45 said Physical Health and Wellbeing was a key priority
	6       6       6       6       3
	most to You ?' Primary School Engagement Campaign, May 2019
Action/s Sought	1. Link with DFI to secure road resurfacing at Kilmacormick, including repair of traffic calming measures and kerb stones.
	2. Increase road width at Carnmore Lodge and marking out of car park.
	3. Improvements to Windmill Road's road surface and paths including Windmill Heights and Drive.
	4. Improve Car Parking at Quay Lane
	5. Improve access (existing bridge) to Erneside Shopping Centre
	6. Link with FODC to develop a series of pathways and cycle paths allowing a circuit route for all communities in the Enniskillen area.
	7. To explore further environmental improvements within the Enniskillen NRA, including in the Galliagh shore area.
Links	Neighbourhood Renewal Measurement of Outcomes Report 2018, Enniskillen Community Plan 'Fermanagh and Omagh 2030'
	Fermanagh and Omagh Corporate Plan Update 2017-19
	Fermanagh and Omagh PCSP Action Plan 18/19 Draft Programme for Government Framework 2016-21

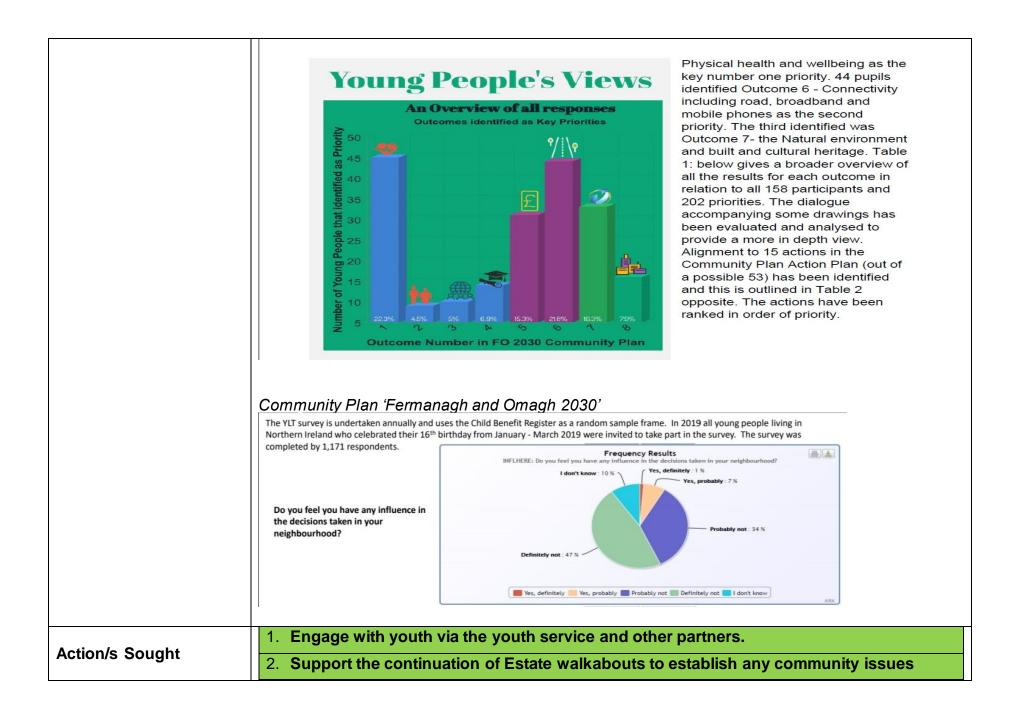
	Inspiring Communities Shaping Our Services 2018-2023 Regional Development Strategy 2035	
Resource Implications		
Timescale	April 2020 – March 2023	
Lead Responsibility	Dfl (formally DRD), NIHE	
Supporting Responsibility	DfC, FODC, community organisations	
How Progress will be monitored, by whom and when	Report to bi monthly Environmental sub group meetings.	
Milestones	Bi monthly reports to Partnership Board	
How we are delivering:	<ul> <li>Improvements to Windmill Road surface is now completed.</li> <li>Improvements to Quay Lane have started and are ongoing.</li> <li>NRC has contacted Erneside in relation to handles, matter being looked at by Erneside Engineers.</li> <li>Link route completed</li> </ul>	

## Strategic Objective: Community Renewal

Aim: Develop confident communities that are able and committed to improving the quality of life in the most deprived areas.

Outcome: Our communities are inclusive, safe, resilient and empowered.

ACTION 15	To increase the number of local residents involved in decision making processes, including younger people 16+ in the Neighbourhood Renewal Areas.
Identify priority need (incl.evidence-based indicators)	<ul> <li>There are number of community organisations involved in tackling deprivation in Enniskillen.</li> <li>These include; <ul> <li>Enniskillen Town Centre Residents Group.</li> <li>Cornagrade Association &amp; Kilmacormick 1 Community Association.</li> <li>West End Partnership, which includes Windmill Heights Community Association.</li> <li>Other community organisations including Devenish Partnership Forum.</li> <li>Local Voluntary Organisations including DPF, Volunteer Now, the Fermanagh Trust, Fermanagh Early Years Partnership, SCNI, Action for Children, Youth Action NI.</li> </ul> </li> <li>Residents in higher social classes, with a higher level of educational attainment or with caring responsibilities were more likely to report regularly taking part in local groups or community activities, with the same number (22%) volunteering in the last 12 months (Fermanagh and Omagh District Council Residents Survey 2018)</li> </ul>



	<ol> <li>Promote communication with residents through the publication of Community Newsletters twice per annum and promote best practice where possible</li> <li>Increase residents awareness that they live within a NRA, (the 2009 NIHE Survey more than four-fifths (87%) of respondents stated that they were not aware that their household was within the Enniskillen Neighbourhood Renewal Area)</li> <li>To provide support to existing groups through information and awareness events</li> <li>Support the delivery of training and capacity building in all areas of deprivation</li> <li>To increase the engagement of minority groups involved in activities within deprived areas in Enniskillen.</li> </ol>
Links	Neighbourhood Renewal Measurement of Outcomes Report 2018, Enniskillen Northern Ireland Housing Executive (NIHE) Neighbourhood Renewal Survey 2013. Millennium Volunteers – Volunteering in your Community. Supporting Communities Business in the Community Join In, Get Involved: Build a Better Future A Volunteering Strategy and Action Plan for Northern Ireland March 2012 Giving Leadership, Giving Time Voluntary Management Committees 2015 Community Plan 'Fermanagh and Omagh 2030' Good relations programme FODC
Resource Implications	
Timescale	April 2020 – March 2023
Lead Responsibility	FODC, Community Services and Economic Regeneration Department, Fermanagh Trust
Supporting Responsibility	DfC, NIHE, DfI, Supporting Communities, Elected Representatives, All Neighbourhood Renewal Area's community associations.
How Progress will be monitored, by whom and when	Report to bi-monthly Community Sub group meetings.
Milestones	Bi monthly reports to Partnership Board

How we are delivering:	<ul> <li>DPF / Kilmacormick Community Association run programmes that engage with young people from 2-16 yrs Little Foxes Playgroup, Early days project, homework and activity club, positive peers</li> <li>Enniskillen NR Winter Newsletters sent to all members via email</li> <li>Support and resources for community groups communicated via email and telephone including funding and training opportunities</li> <li>NRC continues to engage with FODC Good Relations programme</li> </ul>
------------------------	---

ACTION 16	To grow the volunteer base within the Enniskillen NR Area to assist in delivery of activities/programmes.	
Identify priority need (evidence based)	Residents in higher social classes, with a higher level of educational attainment or with caring responsibilities were more likely to report regularly taking part in local groups or community activities. (FODC Residents' Survey 2018)	
	In Fermanagh and Omagh 22% regularly take part in local groups or community activities, with the same number (22%) volunteering in the last 12 months (Fermanagh and Omagh District Council Residents Survey 2018)	
Action/s Sought	1. Promote Volunteering among all the residents in our NR communities, but particularly in our youth.	
Links	Neighbourhood Renewal Measurement of Outcomes Report 2018, Enniskillen Northern Ireland Housing Executive (NIHE) Neighbourhood Renewal Survey 2009, Millennium Volunteers – Volunteering in your Community.	
Resource Implications		
Timescale	April 2020 – March 2023	
Lead Responsibility	All Neighbourhood Renewal Area's Community Associations, Supporting Communities, Volunteer Now.	
Supporting Responsibility	FODC, DfC, NIHE, DfI, Elected Representatives	
How Progress will be monitored, by whom and when	Bi Monthly reporting at Sub Group meetings.	
Milestones	Bi monthly reports to Partnership Board	
How we are delivering:	<ul> <li>Volunteering opportunities communicated to all Members via email and telephone</li> <li>NRC continues to engage with Youth organisations including Youth Service and Action for Children</li> </ul>	

ACTION 17	To address anti-social behaviour across the Neighbourhood Renewal Area.
Identify priority need (incl.evidence-based indicators)	Gap table
	BaselineLatest YearGgpPolitive of Net CurrentSocial RenewalvewEnniskillenNon NithCurrentGgpPolitive of Net Gap(1)Health200545.547.31.8201634.833.90.9-2.7•Drug bilded Deaths (% total deaths)2005-20091.21.40.22011-201520061.4-0.6-0.8•Deaths from Suicide and Undetermined Intent (% total deaths)2005-20096.71.6-5.12011-20152006-1.73.4•Tecnage Births (% total deaths)200520051.9.24.6-14.6201602.52.517.1•Operthe from Suicide and Undetermined Intent (% total deaths)200520031.5.52016203.73.9.5-164.28.7•Operthe Grine Births (% total deaths)200320031.15.52016203.73.9.5-164.28.7•Operthe Grine Corded Crime - Offences20036.3.21.1.45.120166.73.4••Presore against the person, sexual offences and robbery200320031.5.52016203.73.9.5-164.28.7•Presore against the person, sexual offences20036.3.71.1.45.120166.73.4••Orinnal damage20036.3.71.3.14.9.61.1.45.3.62.11.4<
Action/s Sought	<ul> <li>IN 2018, 375 incidents of Anti-social behaviour in the Enniskillen NRA were recorded by the PSN this dropped to 308 in 2019.</li> <li>1. Identify and promote opportunities for reducing the risk of ASB in the communities through the provision of suitable alternatives through collaborative working.</li> <li>2. Liaise and work more closely with all relevant stakeholders, including PCSP, PSNI, NIHE and community Associations</li> <li>3. PCSP to continue to report into local community committee meetings to address issues</li> <li>4. Support the proposed redevelopment of Quay Lane Car Park North to reduce the risk of ASB</li> </ul>
Links	Neighbourhood Renewal Measurement of Outcomes Report Enniskillen 2018 2013 NIHE NR Survey CYPSP – Strategy for Children Fermanagh and Omagh PCSP Action Plan 17/18 PSNI Crime Statistics 2017/18

Resource Implications	
Timescale	April 2020– March 2023
Lead Responsibility	DFC, Northern Ireland Policing Board, PSNI, NIHE
Supporting Responsibility	FODC, Department of Justice (DoJ) – Assets Recovery Agency PCSP
How Progress will be monitored	Report to bi-monthly Community Sub group meetings.
Milestones	Bi monthly report to Partnership Board
How we are delivering:	<ul> <li>ASB is reducing in communities. Funded Youth Day held in the West End, PSNI attended to talk to the Youth about ASB.</li> <li>Liaising continues with NRC and PCSP PSNI and NIHE.</li> <li>Quay Lane Car Park work has started and ongoing.</li> </ul>

## Glossary of terms

ASB	Anti-Social Behaviour
CAMHS	Child and Adolescent Mental Health Services
CYPSP	Children's and Young People's Strategic Partnership
DoJ	Department of Justice
DfC	Department for Communities
Dfl	Department for Infrastructure
DfE	Department for the Economy
EA	Education Authority
FEDO	Fermanagh Economic Development Organisation
FEC	Fermanagh Enterprise Company Ltd
FODC	Fermanagh & Omagh District Council
FRCI	Fermanagh Rural Community Initiative
NIHE	Northern Ireland Housing Executive
NIHE NR Survey	Northern Ireland Housing Executive Neighbourhood Renewal Survey
NINIS	Northern Ireland Neighbourhood Information Service
NRA's	Neighbourhood Renewal Areas
РНА	Public Health Agency
SC	Supporting Communities
SUSE Project	Step up to Sustainable Employment
SWC	South West College
WHSCT	Western Health and Social Care Trust